HERON WARD

Total Ballot Papers Received:			1,352
Votes Counted:			**1,352**
Candidate	**Initials**	**Tally**	**% of Total**
STEWART, Jim	**JS**	759	56.1%
DADD, Mark	**MD**	195	14.4%
MCNAMARA, Albert	**AMc**	388	28.7%
Informal	**Inf**	10	0.7%
Total Counted			**100%**

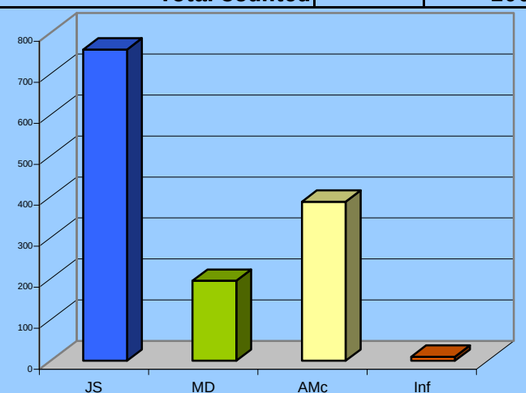

Total Electors **4,800**
Participation Rate **28.2%**

JARRAH WARD

Total Ballot Papers Received:			1,478
Votes Counted:			**1,478**
Candidate	**Initials**	**Tally**	**% of Total**
NIXON, Grant	**GN**	1001	67.7%
SCIDONE, Laurie	**LS**	469	31.7%
Informal	**Inf**	8	0.5%
Total Counted			**100%**

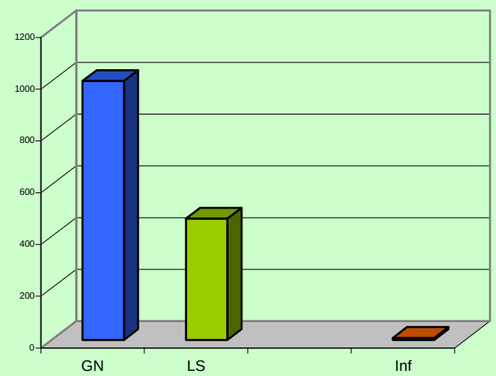

Total Electors **4,841**
Participation Rate **30.5%**

LAKE WARD

Total Ballot Papers Received:			1,939
Votes Counted:			**1,939**
Candidate	**Initials**	**Tally**	**% of Total**
MUNN, Jeff	**JM**	1369	70.6%
BUSBY, Bret	**BB**	563	29.0%
Informal	**Inf**	7	0.4%
Total Counted			**100%**

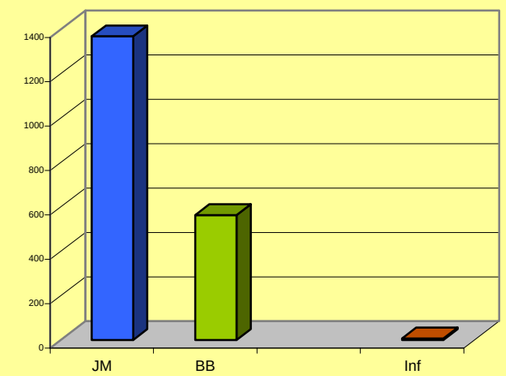

Total Electors **6,998**
Participation Rate **27.7%**

MINNAWARRA WARD

Total Ballot Papers Received:			1,570
Votes Counted:			**1,570**
Candidate	**Initials**	**Tally**	**% of Total**
BUSBY, Kerry	**KB**	808	51.5%
WOODS, Beau	**BW**	751	47.8%
Informal	**Inf**	11	0.7%
Total Counted			**100%**

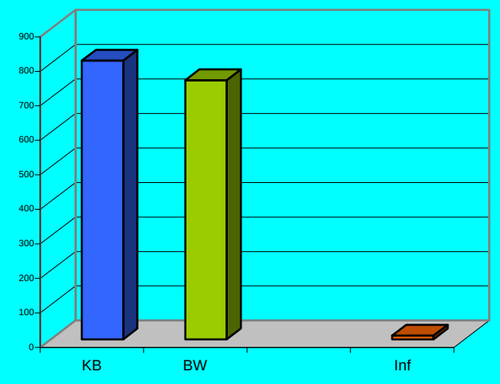

Total Electors **4,980**
Participation Rate **31.5%**

NEERIGEN WARD

Total Ballot Papers Received:			1,551
Votes Counted:			**1,551**
Candidate	**Initials**	**Tally**	**% of Total**
LETHBRIDGE, Keith	**KL**	381	24.6%
O'BRIEN, Charlene	**CO**	392	25.3%
GEARY, Mark	**MG**	759	48.9%
Informal	**Inf**	19	1.2%
Total Counted			**100%**

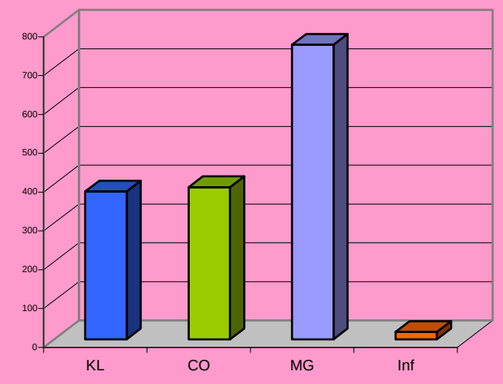

Total Electors **5,096**
Participation Rate **30.4%**

PALOMINO WARD

Total Ballot Papers Received:			1,511
Votes Counted:			**1,511**
Candidate	**Initials**	**Tally**	**% of Total**
NORTHCOTT, Melissa	**MN**	989	65.5%
MAUGER, Wayne	**WM**	512	33.9%
Informal	**Inf**	10	0.7%
Total Counted			**100%**

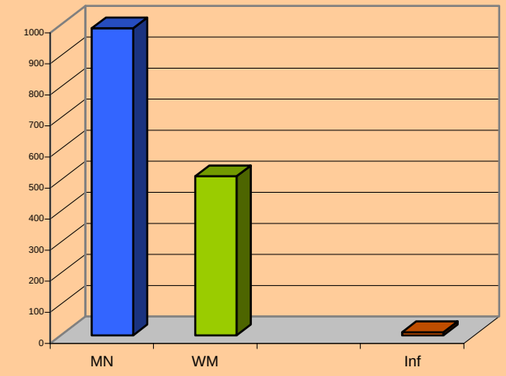

Total Electors **5,927**
Participation Rate **25.5%**