CITY OF ARMADALE
Ordinary Election Results 2009

HERON WARD

Total Ballot Papers Received			1294
Votes Counted			100.0%
Candidate	**Initials**	**Tally**	**% of Total**
SHAW, Donna	**DS**	660	51.0%
STEWART, Jim	**JS**	628	48.5%
Informal	**Inf**	6	0.5%
Total Counted			**100%**

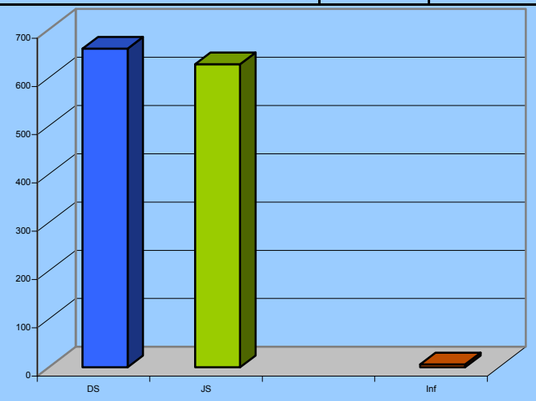

Total Electors **4880**
Participation Rate **26.5%**

JARRAH WARD

Total Ballot Papers Received			1639
Votes Counted			100.0%
Candidate	**Initials**	**Tally**	**% of Total**
SCIDONE, Laurie	**LS**	680	41.5%
WIELINGA, Caroline	**CW**	950	58.0%
Informal	**Inf**	9	0.5%
Total Counted			**100%**

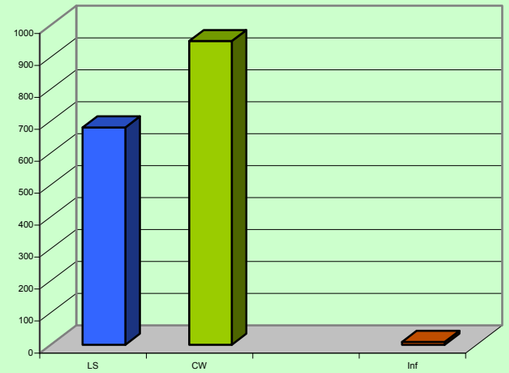

Total Electors **4774**
Participation Rate **34.3%**

LAKE WARD

Total Ballot Papers Received			1511
Votes Counted			100.0%
Candidate	**Initials**	**Tally**	**% of Total**
BUSBY, Bret	**BB**	500	33.1%
MACDONALD, June	**JM**	1007	66.6%
Informal	**Inf**	4	0.3%
Total Counted			**100%**

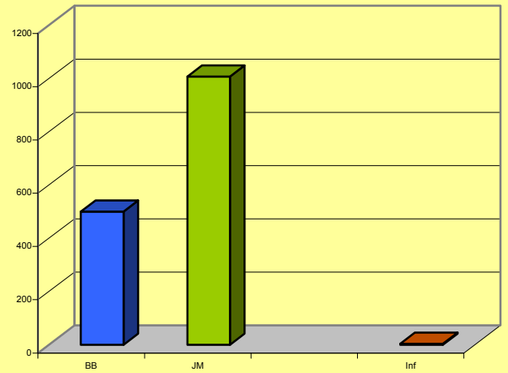

Total Electors **5372**
Participation Rate **28.1%**

MINNAWARRA WARD

Total Ballot Papers Received			1532
Votes Counted			100.2%
Candidate	**Initials**	**Tally**	**% of Total**
BOURNE, Trevor	**TB**	366	23.9%
SCOTT, George	**GS**	554	36.2%
NORMAN, Matt	**MN**	606	39.6%
Informal	**Inf**	9	0.6%
Total Counted			**100%**

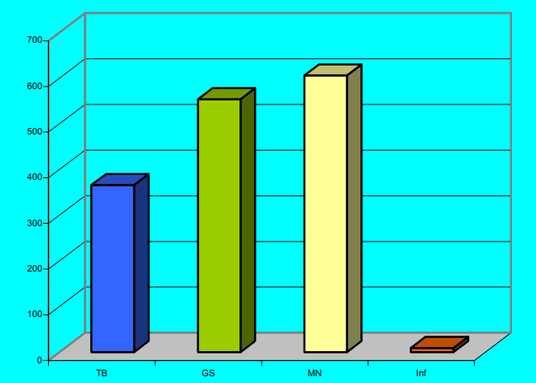

Total Electors **5004**
Participation Rate **30.6%**

PALOMINO WARD

Total Ballot Papers Received			1274
Votes Counted			100.0%
Candidate	**Initials**	**Tally**	**% of Total**
SARGESON, Laurie	**LS**	726	57.0%
WALLACE, Graham	**GW**	537	42.2%
Informal	**Inf**	11	0.9%
Total Counted			**100%**

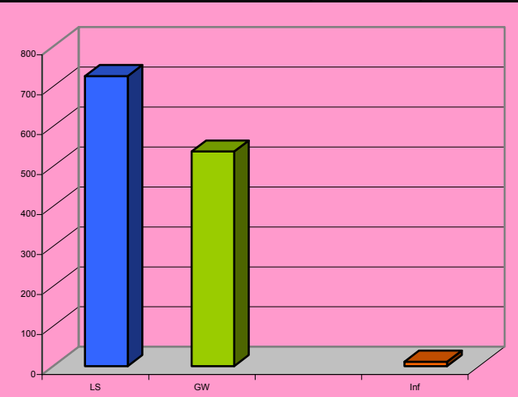

Total Electors **5708**
Participation Rate **22.3%**

RIVER WARD

Total Ballot Papers Received			1701
Votes Counted			100.0%
Candidate	**Initials**	**Tally**	**% of Total**
BUTTERFIELD, Ruth	**RB**	1535	90.2%
DADD, Mark	**MD**	160	9.4%
Informal	**Inf**	6	0.4%
Total Counted			**100%**

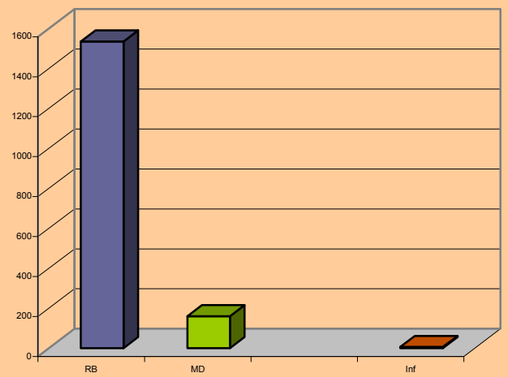

Total Electors **4937**
Participation Rate **34.5%**

17th October 2009